


#### MSGL01 MSGL02 MSGL03 MSGL04 MSGL05 MSGL06 MSGL07 MSGL08

Glide is a multi-purpose gas lift stool collection which combines freedom of movement with multiple configuration options, helping to create the optimum seating position for healthcare professionals in a variety of settings.



#### **Standard Features**

- Comprehensive model options provide comfort and support during prolonged periods of seated work
- Simple to operate height adjustment - via ring mechanism mounted on underside of seat
- Gravity assisted tilt seat moves with users' body movement for added comfort
- Seat options: Upholstered seat or durable PU. Upholstered seat features moulded foam for added comfort and is available in a wide range of upholstery options and colours
- Durable 5-star base (black only)
- Choice of castors

#### **Optional Features**

Hard or soft wheel castor options available. Hard wheel castors are suitable for carpeted areas, soft wheel castors for hard floor surfaces.

#### Choose from the following options:

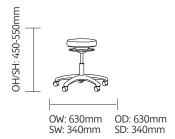
- Standard castors with no brakes
- Brake loaded castors castors brake under the additional weight of a user.
   Without a user castors are free moving
- Brake unloaded castors castors are braked without a user. When a user sits on the stool brakes are released, castors are free moving

#### **Finish Options**

- Upholstered seat models:
  Available in a wide range of
  upholstery options and colours
- PU seat black only
- Draughtsman stool chrome ring only

## **Technical Information**

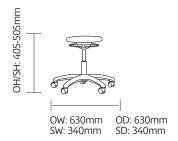
#### **Dimensions:**



MSGL01 - Round stool Upholstered Seat

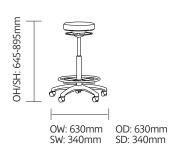
Weight:

6.8kg



MSGL02 - Round Stool PU Seat Weight:

6.6kg



MSGL03 - Round Draughtsman Upholstered Seat

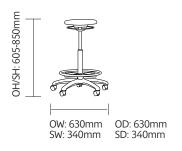
Weight:

7.2kg



## **Technical Information**

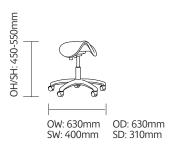
#### **Dimensions:**



# MSGL04 - Round Draughtsman PU Seat

Weight:

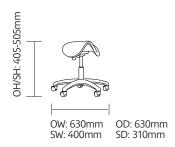
7.7kg



#### MSGL05 - Saddle stool Upholstered Seat

Weight:

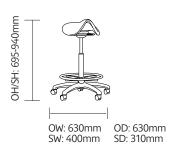
9kg



#### MSGL06 - Saddle stool PU Seat

Weight:

8.8kg



#### MSGL07 - Saddle Draughtsman Upholstered Seat

Weight:

9.3kg



# MSGL08 - Saddle Draughtsman PU Seat

Weight:

10kg

teal Glide Range



#### MSGL01 GLIDE ENVIRONMENTAL PERFORMANCE:

#### Material Content

Components are constructed of the following:

	1.48%
Fabric	
	35.60%
Nylon 6	
	16.73%
Virgin Foam	
	3.33%
MDF	
	42.26%
Steel	
	0.59%

#### **Recycled Content**

Contains up to 53% of Recycled Material

	0.50%
Fabric	
	1.35%
MDF	
	21.00%
Steel	
	0.50%

Steel

#### Recyclability

This range is 99% recyclable

99%

#### 3 R's

Teal is committed to continually improving the sustainability of all environmental aspects within our business.

To meet both international standards and our own environmental targets we apply the three R's principle

# Reduce, Reuse and Recycle.

Whilst recycling is the element which receives the most exposure it is actually the last option available and should never be the prime target in anyone's battle to reduce waste.

Steel

It is our duty as individuals and as a company to initially attempt to Reduce usage. Then we should look to Reuse wherever possible and finally, only after these two processes have been exhausted, should we consider Recycling.



Life cycle understanding



Waste elimination



Recycled content innovation



End of life solutions

### teal

Branch Road Lower Darwen Lancashire UK BB3 0PR

Tel:+44 (0) 1254 688210 Sales Freephone: 0800 980 8998 Email: sales@teal.co.uk www.teal.co.uk



